

Evaluation Board: Using MR10Q010 in a 3.3v I/O System

Duncan Bennett, Product Marketing, Everspin Technologies, Inc.


Adapting MR10Q010 for Operation in a 3.3v I/O System

The Everspin MR10Q010 Quad SPI Serial MRAM requires a 3.3v VDD power supply and is designed to operate on a 1.8v bus I/O. Adapting the MR10Q010 to operate on a 3.3v data bus can be done by interfacing the MR10Q010 to the bus through a level translator. A linear regulator can be used to supply the 1.8v power required by the MR10Q010.

The MR10Q010 Evaluation board uses a TXB0108 bidirectional level translator and a TPS73018 low-dropout regulator, both from Texas Instruments. The board is designed so that it can be connected to the board position or socket currently occupied by a SPI or Quad SPI E²PROM and operate within the existing system. Test points are located on the board for all MRAM and E²PROM pins.

Features

- For evaluation of MR10Q010 operating in a 3.3v I/O data bus system.
- 8-pin DIP site to allow mounting as a daughter board to operate in place of an existing 8-pin SPI or Quad SPI E²PROM.
- MR10Q010 receives 1.8v power from an on-board regulator.
- All MR10Q010 and E²PROM pins assessable by 0.1 inch pitch through-hole connection points.
- May be supplied with ZIF socket for MR10Q010 or with the MRAM loaded on the board.



MR10Q010 3.3v I/O Evaluation Board 46mm x 32mm.

Contents

EVALUATION BOARD DESCRIPTION	2
Figure 1 – Layout	3
Table 1 – Parts List	
Figure 2 – Schematic	
USING THE QUAD SPI 3.3V SYSTEM EVALUATION BOARD	
Figure 3 – MR10Q010 Evaluation Board Interface	5



EVALUATION BOARD DESCRIPTION

Components

The MR10Q010 Evaluation Board has three main components:

- 1. Everapin MR10Q010, 1Mbit Quad SPI MRAM
- 2. Texas Instruments TBX0108 level translator
- 3. Texas Instruments TPS73018 low-dropout regulator

Power Supply

The evaluation board receives 3.3v on V_{DD} from the host system and uses an on-board low-dropout regulator to provide the 1.8v supply for the MRAM and level translator. 100nF and 2.2 μ F capacitors are used for stability.

Level Translator

The level translator takes all of the I/O signals from the MR10Q010 MRAM and converts them from/to 3.3v level signals.

The MR10Q010 MRAM is capable of running at 104MHz but the maximum operating frequency of the level translator is 80MHz.



Evaluation Board with MR10Q010 mounted



Evaluation Board with ZIF socket mounted



Figure 1 – Layout

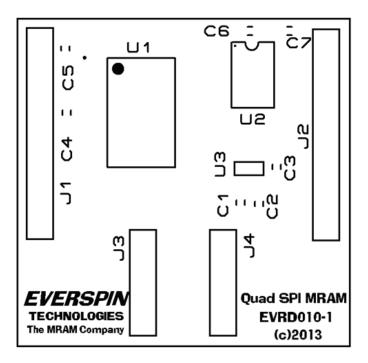


Table 1 - Parts List

Component	Description
U1	MR10Q010 Quad SPI MRAM
U2	TXB0108 Level Translator
U3	TPS73018 Low-Dropout regulator
C1, C3 - C7	100nF Decoupling capacitors
C2	2.2uF Capacitor
J1, J2	0.1 inch pitch connection to all of the pins of the MR10Q010
J3, J4	8-pin E ² PROM SPI interface, CS, SO, WP, VSS, VDD, HOLD, SCK, SI



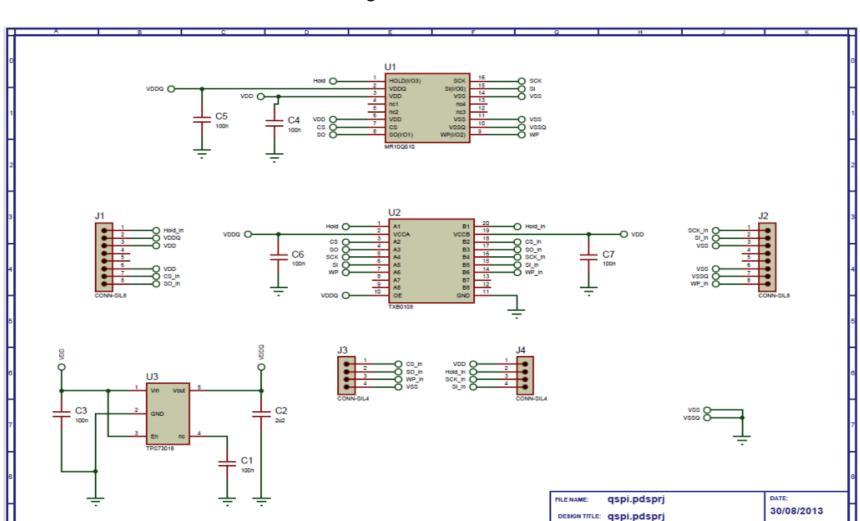


Figure 2 – Schematic

PATH: BY: @AUTHOR



USING THE QUAD SPI 3.3V SYSTEM EVALUATION BOARD

The QSPI evaluation board can be used in a number of ways. The diagram below shows the main connections to the QSPI MRAM. The lower pair of 2x4 holes have signals laid out in the footprint of common SPI EEPROMs. The QSPI evaluation board could have pins mounted in these holes and then it could be mounted as a daughter board into the users host board replacing an existing 8-pin SPI or Quad SPI E²PROM.

MR10Q010 signals After translation to 3.3v levels Standard 8-pin E²PROM pinout.

Figure 3 – MR10Q010 Evaluation Board Interface

The two columns of through-hole lands on the left and right side mimic the 16-pins of the MR10Q010. The signals on the lands are all on the 3.3v side of the level translator and are not directly connected to the MR10Q010.

Evaluation Board: Using MR10Q010 in a 3.3v I/O System

REVISION HISTORY

Date	Description of Change
July 23, 2014	Initial Release



HOW TO REACH US

Everspin Technologies, Inc.

Home Page:

www.everspin.com

E-Mail:

support@everspin.com orders@everspin.com sales@everspin.com

USA/Canada/South and Central America

World Headquarters 1347 N. Alma School Road, Suite 220 Chandler, Arizona 85224 1-877-347-MRAM (6726) 1-480-347-1111

Europe, Middle East and Africa

support.europe@everspin.com

Japan

support.japan@everspin.com

Asia Pacific

support.asia@everspin.com

Information in this document is provided solely to enable system and software implementers to use Everspin Technologies products. There are no express or implied licenses granted hereunder to design or fabricate any integrated circuit or circuits based on the information in this document. Everspin Technologies reserves the right to make changes without further notice to any products herein. Everspin makes no warranty, representation or guarantee regarding the suitability of its products for any particular purpose, nor does Everspin Technologies assume any liability arising out of the application or use of any product or circuit, and specifically disclaims any and all liability, including without limitation consequential or incidental damages. "Typical" parameters, which may be provided in Everspin Technologies data sheets and/or specifications can and do vary in different applications and actual performance may vary over time. All operating parameters including "Typicals" must be validated for each customer application by customer's technical experts. Everspin Technologies does not convey any license under its patent rights nor the rights of others. Everspin Technologies products are not designed, intended, or authorized for use as components in systems intended for surgical implant into the body, or other applications intended to support or sustain life, or for any other application in which the failure of the Everspin Technologies product could create a situation where personal injury or death may occur. Should Buyer purchase or use Everspin Technologies products for any such unintended or unauthorized application, Buyer shall indemnify and hold Everspin Technologies and its officers, employees, subsidiaries, affiliates, and distributors harmless against all claims, costs, damages, and expenses, and reasonable attorney fees arising out of, directly or indirectly, any claim of personal injury or death associated with such unintended or unauthorized use, even if such claim alleges that Everspin Technologies was negligent regarding the design or manufacture of the part. Everspin™ and the Everspin logo are trademarks of Everspin Technologies, Inc. All other product or service names are the property of their respective owners.

Copyright © Everspin Technologies, Inc. 2014

File Name:

EST02729_User Guide_Quad SPI 3.3v IO Evaluation Board 072314

